

SACRED HEART COLLEGE (AUTONOMOUS)

Tirupattur – 635 601, Tamil Nadu, S.India

Resi : (04179) 220103

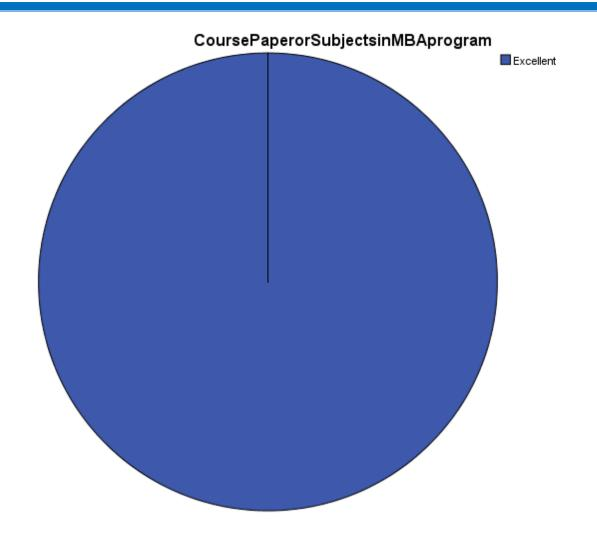
College : (04179) 220553 Fax : (04179) 226423

A Don Bosco Institution of Higher Education, Founded in 1951 * Affiliated to Thiruvalluvar University, Vellore * Autonomous since 1987

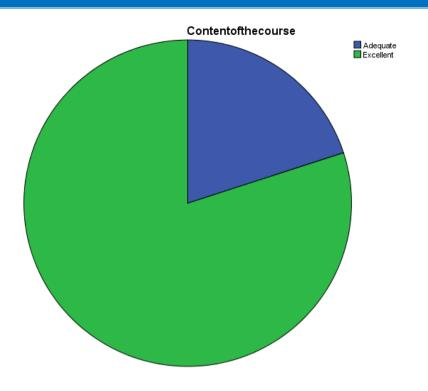
Accredited by NAAC (4th Cycle – under RAF) with CGPA of 3.31 / 4 at 'A+' Grade

PG & Research Department of Management Studies
Sacred Heart College, (Autonomous), Tirupattur
Course / Curriculum – Employer Feedback 2018-2019

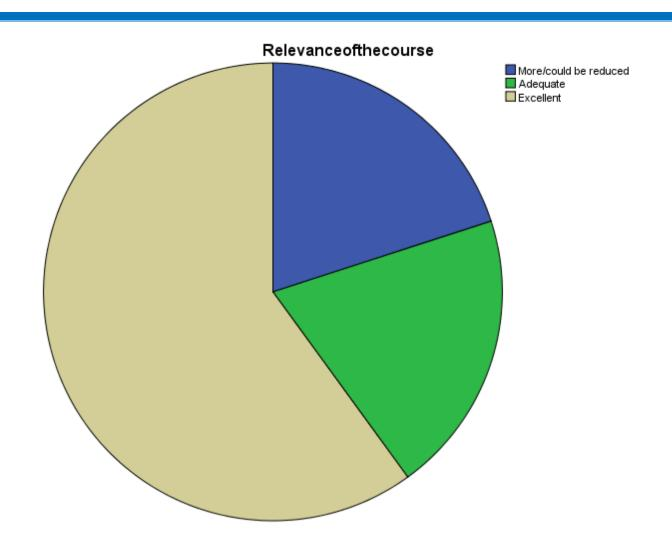
Course Paper or Subjects in MBA program						
				Valid	Cumulative	
		Frequency	Percent	Percent	Percent	
Valid	Excellent	5	100.0	100.0	100.0	



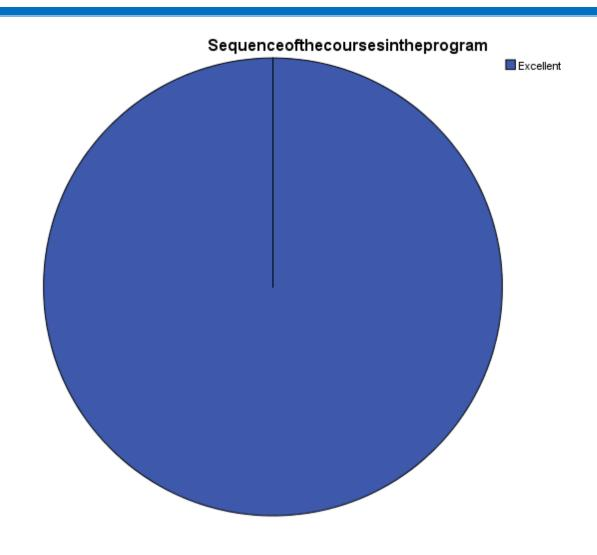
Content of the course						
		Frequency	Percent	Valid Percent	Cumulative Percent	
	•					
	Adequate	1	20.0	20.0	20.0	
	Excellent	4	80.0	80.0	100.0	
Valid	Total	5	100.0	100.0		



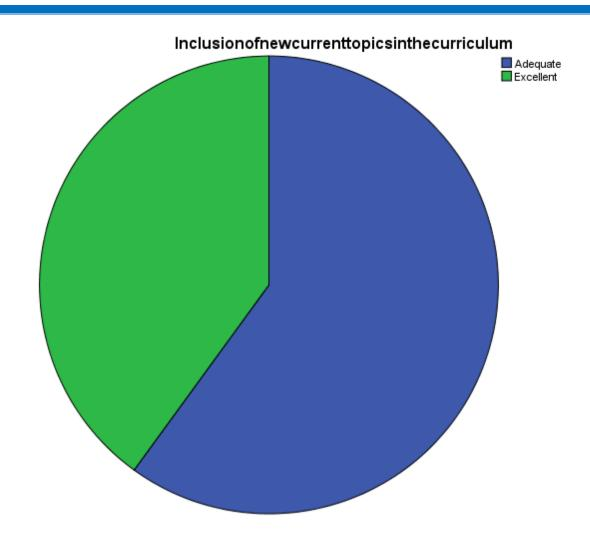
Relevance of the course						
		Frequency	Percent	Valid Percent	Cumulative Percent	
	More/could					
	be reduced	1	20.0	20.0	20.0	
	Adequate	1	20.0	20.0	40.0	
	Excellent	3	60.0	60.0	100.0	
Valid	Total	5	100.0	100.0		



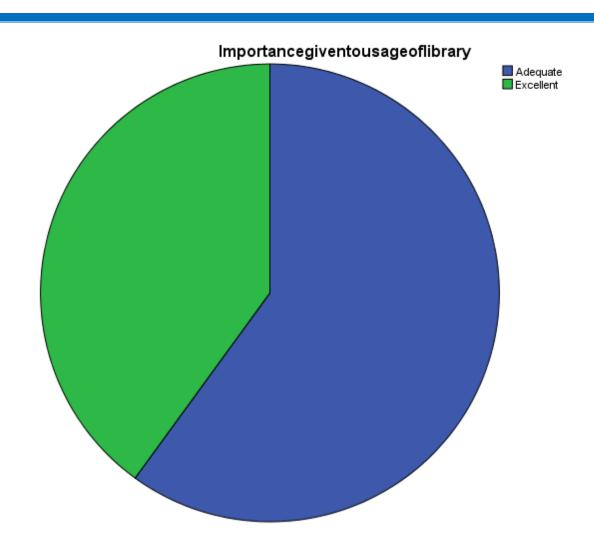
Sequence of the courses in the program					
				Valid	Cumulative
		Frequency	Percent	Percent	Percent
Valid	Excellent	5	100.0	100.0	100.0



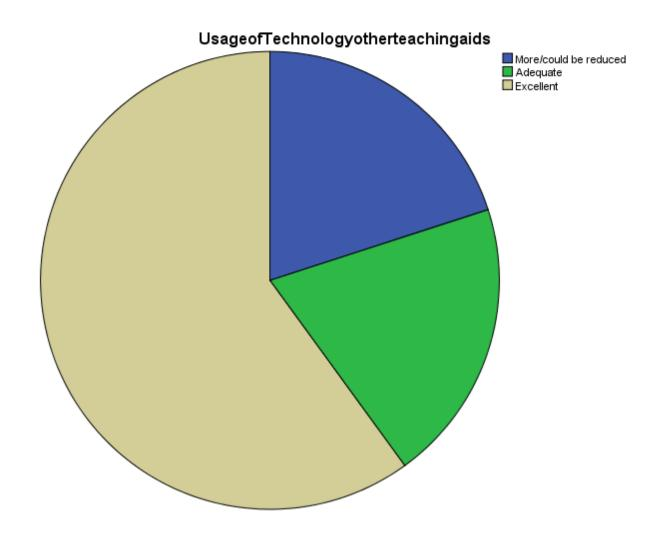
	Inclusion of new current topics in the curriculum						
					Valid	Cumulative	
L			Frequency	Percent	Percent	Percent	
		Adequate	3	60.0	60.0	60.0	
		Excellent	2	40.0	40.0	100.0	
	Valid	Total	5	100.0	100.0		



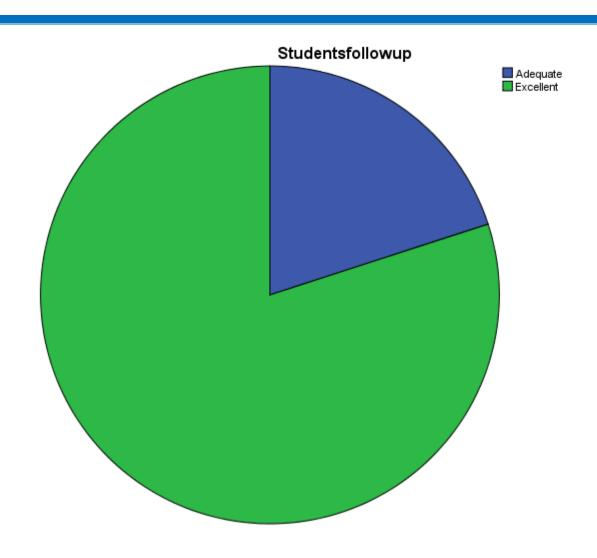
Importance given to usage of library						
		Frequency	Percent	Valid Percent	Cumulative Percent	
	_					
	Adequate	3	60.0	60.0	60.0	
	Excellent	2	40.0	40.0	100.0	
Valid	Total	5	100.0	100.0		



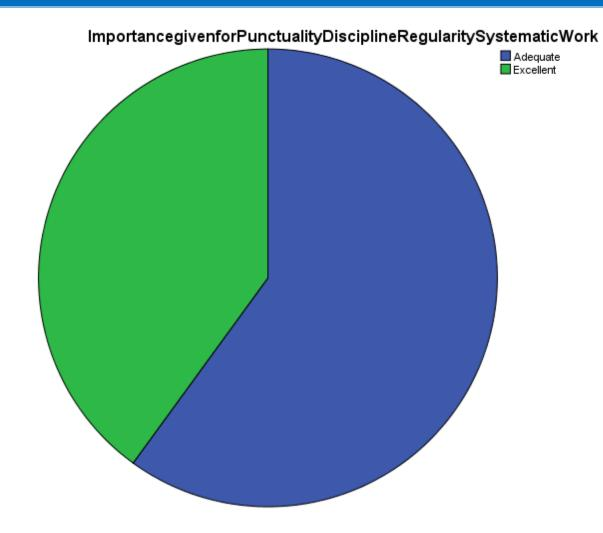
Usage of Technology other teaching aids						
		Frequency	Percent	Valid Percent	Cumulative Percent	
	More/could					
	be reduced	1	20.0	20.0	20.0	
	Adequate	1	20.0	20.0	40.0	
	Excellent	3	60.0	60.0	100.0	
Valid	Total	5	100.0	100.0		



Students follow up					
		Frequency	Percent		Cumulative Percent
	Adequate	1	20.0	20.0	20.0
	Excellent	4	80.0	80.0	100.0
Valid	Total	5	100.0	100.0	



Importance given for Punctuality Discipline Regularity Systematic Work						
Frequency Percent Percent Percent						
	Adequate	3	60.0	60.0	60.0	
	Excellent	2	40.0	40.0	100.0	
Valid	Total	5	100.0	100.0		



Importance given for the development of problem solving skills						
		Frequency	Percent	Valid Percent	Cumulative Percent	
Valid	Excellent	5	100.0	100.0	100.0	

