

Every Good Work

SACRED HEART COLLEGE (AUTONOMOUS)

Tirupattur - 635 601, Tamil Nadu, S.India

Resi : (04179) 220103

College : (04179) 220553

Fax : (04179) 226423

A Don Bosco Institution of Higher Education, Founded in 1951 * Affiliated to Thiruvalluvar University, Vellore * Autonomous since 1987

Accredited by NAAC (4th Cycle – under RAF) with CGPA of 3.31 / 4 at 'A+' Grade

PG Diploma in Import and Export Management

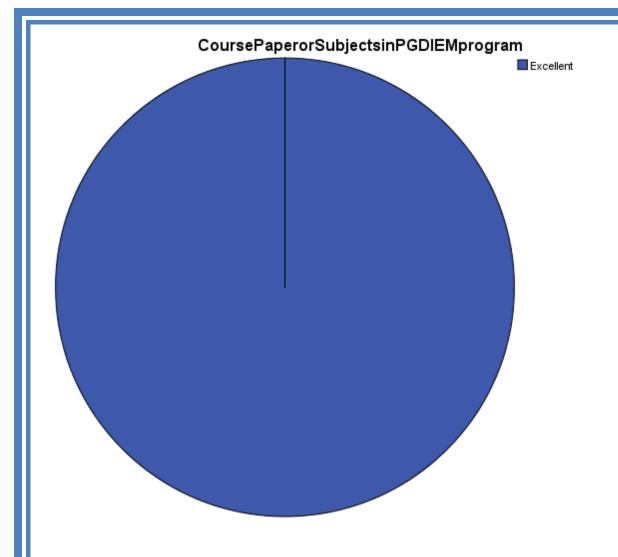
PG & Research Department of Management Studies

Sacred Heart College, (Autonomous), Tirupattur

Course / Curriculum – Faculty Feedback 2019-2020

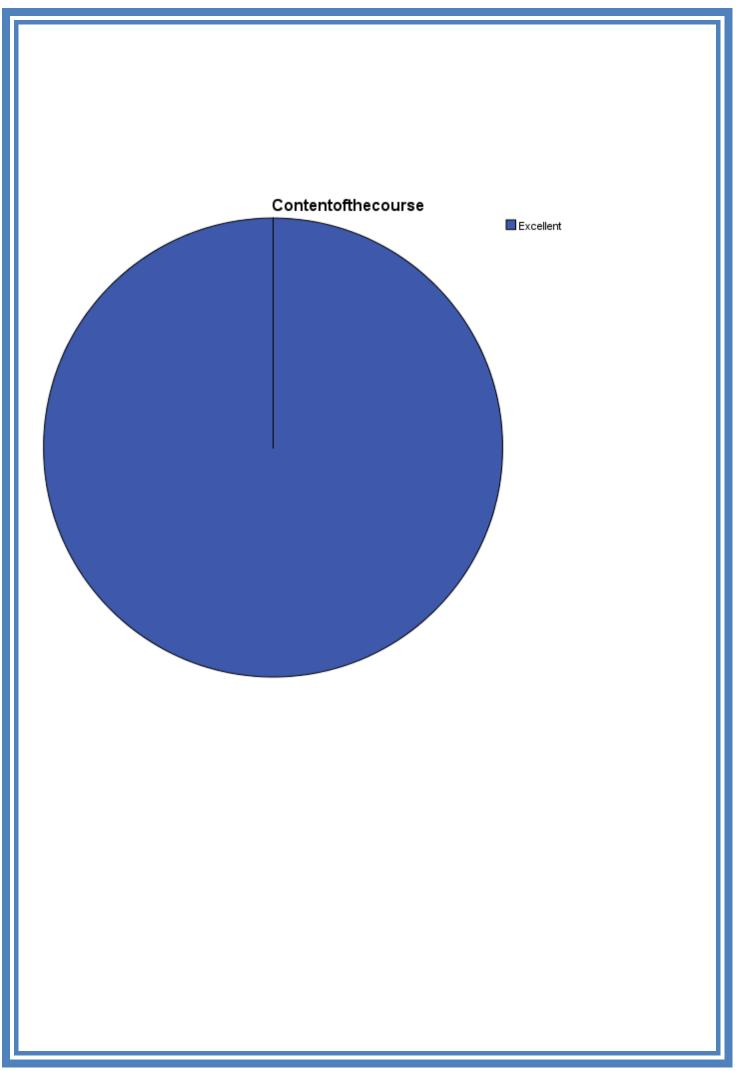
CoursePaperorSubjectsinPGDIEMprogram

		Frequency	Percent	Valid Percent	Cumulative Percent
Valid	Excellent	5	100.0	100.0	100.0



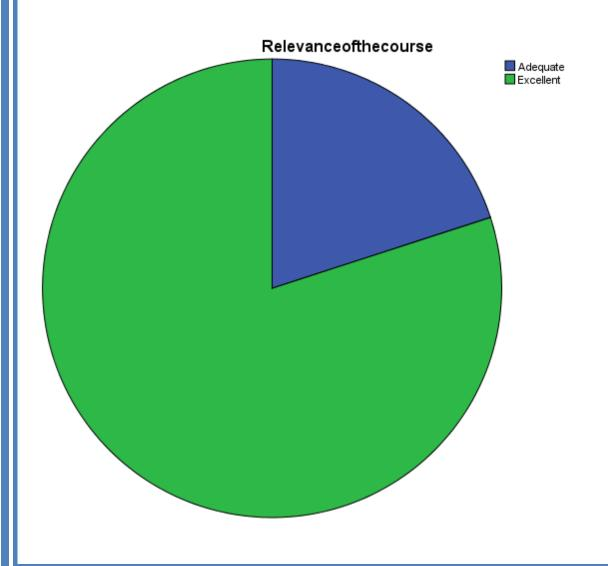
Content of the course

		Frequency	Percent Valid Percent		Cumulative Percent
Valid	Excellent	5	100.0	100.0	100.0



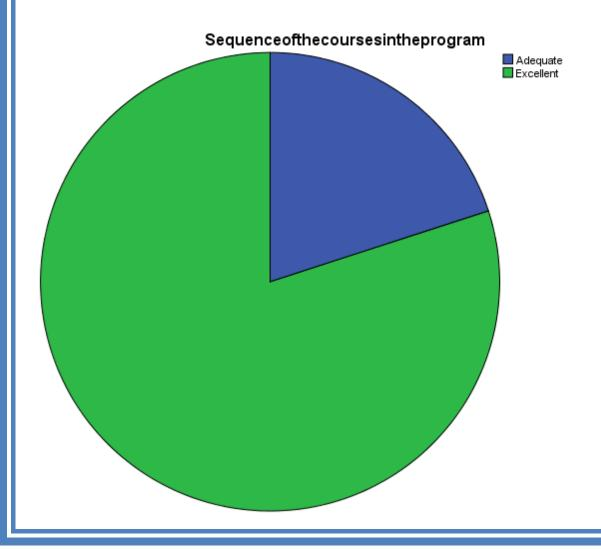
Relevance of the course

		Frequency	Percent	Valid Percent	Cumulative Percent
Valid	Adequate	1	20.0	20.0	20.0
	Excellent	4	80.0	80.0	100.0
	Total	5	100.0	100.0	

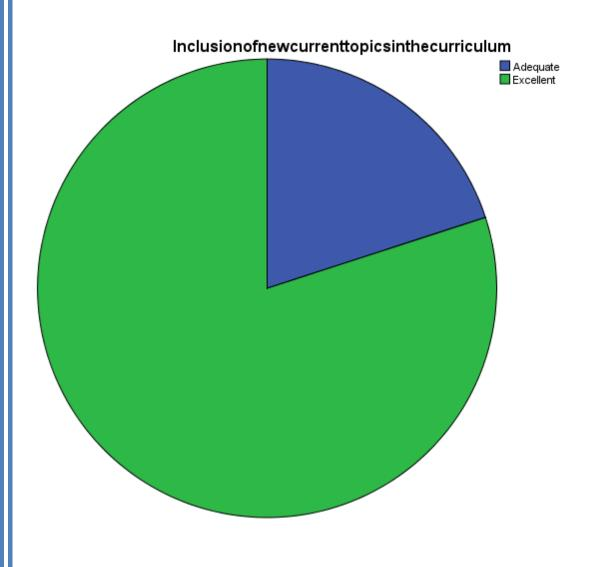


Sequence of the courses in the program

		Frequency	Percent	Valid Percent	Cumulative Percent
Valid	Adequate	1	20.0	20.0	20.0
	Excellent	4	80.0	80.0	100.0
	Total	5	100.0	100.0	

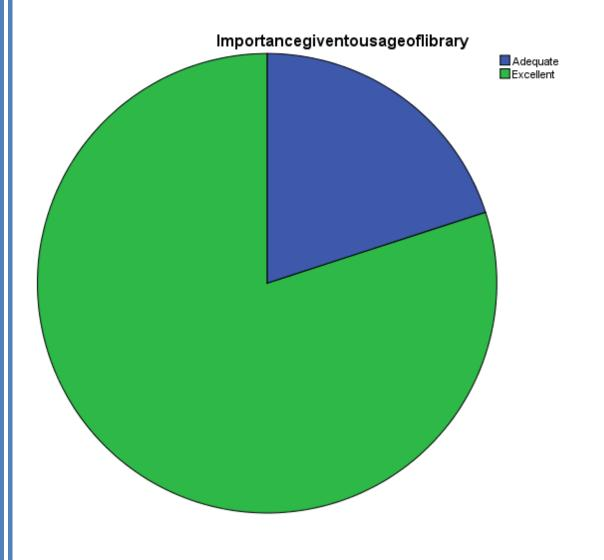


Inclusion of new current topics in the curriculum								
	Frequency Percent Valid Percent Cumulative Percent							
Valid	Adequate	1	20.0	20.0	20.0			
	Excellent	4	80.0	80.0	100.0			
	Total	5	100.0	100.0				



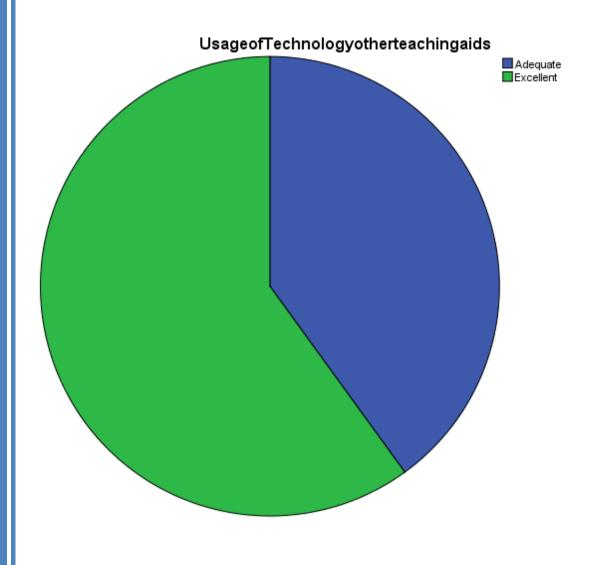
Importance given to usage of library

		Frequency	Percent	Valid Percent	Cumulative Percent
Valid	Adequate	1	20.0	20.0	20.0
	Excellent	4	80.0	80.0	100.0
	Total	5	100.0	100.0	



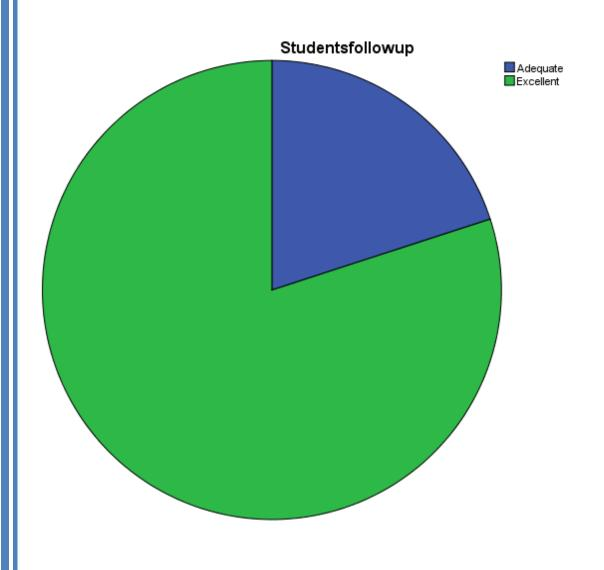
Usage of Technology other teaching aids

		Frequency	Percent	Valid Percent	Cumulative Percent
Valid	Adequate	2	40.0	40.0	40.0
	Excellent	3	60.0	60.0	100.0
	Total	5	100.0	100.0	

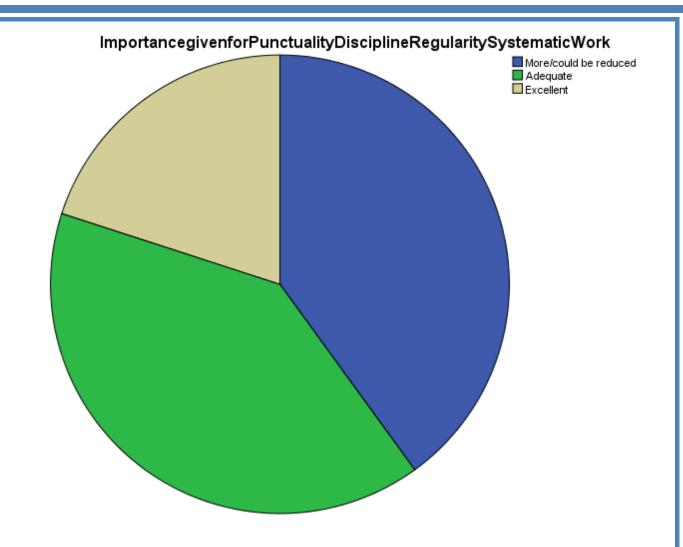


Students follow up

		Frequency	Percent	Valid Percent	Cumulative Percent
Valid	Adequate	1	20.0	20.0	20.0
	Excellent	4	80.0	80.0	100.0
	Total	5	100.0	100.0	



	Importance given f	or Punctuality Disc	ipline Regulari	ty Systematic Work	
		Frequency	Percent	Valid Percent	Cumulative Percent
Valid	More/could be reduced	2	40.0	40.0	40.0
	Adequate	2	40.0	40.0	80.0
	Excellent	1	20.0	20.0	100.0
	Total	5	100.0	100.0	



Importance given for the development of problem solving skills

		Frequency	Percent	Valid Percent	Cumulative Percent
Valid	More/could be reduced	3	60.0	60.0	60.0
	Adequate	2	40.0	40.0	100.0
	Total	5	100.0	100.0	

